Meal Plan - Meal plan with under 20g carbs



Grocery List Day 1 Day 2 Day 3 Day 4 Day 5 Day 6 Recipes Day 7

> Don't forget to generate your plan for next week on https://www.strongrfastr.com

Day 1

1536 cals • 68g protein (18%) • 129g fat (76%) • 15g carbs (4%) • 11g fiber (3%)

Breakfast

255 cals, 19g protein, 2g net carbs, 19g fat



Cheese 1 oz- 114 cals



Boiled eggs 2 egg(s)- 139 cals

Snacks

145 cals, 3g protein, 4g net carbs, 12g fat



Dark chocolate 1 square(s)- 60 cals



Walnuts 1/8 cup(s)-87 cals

Lunch

570 cals, 17g protein, 5g net carbs, 50g fat



Cheese and guac tacos 2 taco(s)- 350 cals



Macadamia nuts 218 cals

Dinner

570 cals, 29g protein, 4g net carbs, 48g fat



Bacon & goat cheese salad

Day 2

Breakfast 255 cals, 19g protein, 2g net carbs, 19g fat



Cheese 1 oz- 114 cals



Boiled eggs 2 egg(s)- 139 cals

Snacks

145 cals, 3g protein, 4g net carbs, 12g fat



Dark chocolate 1 square(s)- 60 cals



Walnuts 1/8 cup(s)- 87 cals

Lunch

570 cals, 17g protein, 5g net carbs, 50g fat

1473 cals 109g protein (30%) 104g fat (63%) 15g carbs (4%) 11g fiber (3%)



Cheese and guac tacos 2 taco(s)- 350 cals



Macadamia nuts 218 cals

Dinner

505 cals, 70g protein, 4g net carbs, 22g fat



Olive oil drizzled sugar snap peas 82 cals



Basic chicken breast 10 2/3 oz- 423 cals

Breakfast

255 cals, 19g protein, 2g net carbs, 19g fat



Cheese 1 oz- 114 cals



Boiled eggs 2 egg(s)- 139 cals

Snacks

170 cals, 16g protein, 4g net carbs, 9g fat



Sunflower seeds 90 cals



Low-sugar Greek Yogurt 1 container(s)- 78 cals

Lunch

505 cals, 45g protein, 7g net carbs, 32g fat



Cherry tomatoes 12 cherry tomatoes- 42 cals



Sugar-free bbq chicken wings 12 oz- 461 cals

Dinner

505 cals, 70g protein, 4g net carbs, 22g fat



Olive oil drizzled sugar snap peas 82 cals



Basic chicken breast 10 2/3 oz- 423 cals

Day 4



Breakfast

225 cals, 13g protein, 3g net carbs, 17g fat



Smoked salmon & feta lettuce wraps 2 lettuce wrap(s)- 112 cals



Roasted peanuts 1/8 cup(s)- 115 cals

Snacks

170 cals, 16g protein, 4g net carbs, 9g fat



Sunflower seeds 90 cals



Low-sugar Greek Yogurt 1 container(s)- 78 cals

Lunch

505 cals, 45g protein, 7g net carbs, 32g fat



Cherry tomatoes 12 cherry tomatoes- 42 cals



Sugar-free bbq chicken wings 12 oz- 461 cals

Dinner

605 cals, 53g protein, 2g net carbs, 42g fat



Roasted tomatoes 1 tomato(es)- 60 cals



Slow cooker carnitas 10 2/3 oz- 547 cals

Breakfast

225 cals, 13g protein, 3g net carbs, 17g fat



Smoked salmon & feta lettuce wraps 2 lettuce wrap(s)- 112 cals



Roasted peanuts 1/8 cup(s)- 115 cals

Snacks

170 cals, 16g protein, 4g net carbs, 9g fat



Sunflower seeds 90 cals



Low-sugar Greek Yogurt 1 container(s)- 78 cals

Lunch

490 cals, 41g protein, 4g net carbs, 33g fat



Buttered sugar snap peas 107 cals



Baked chicken thighs 6 oz- 385 cals

Dinner

540 cals, 67g protein, 6g net carbs, 26g fat



Bacon cauliflower rice 1 1/2 cup(s)- 245 cals



Lemon pepper chicken breast 8 oz- 296 cals

Day 6

1539 cals 144g protein (37%) 97g fat (57%) 16g carbs (4%) 7g fiber (2%)

Breakfast

280 cals, 20g protein, 1g net carbs, 22g fat



Basic fried eggs 1 egg(s)- 80 cals



Bacon 4 slice(s)- 202 cals



225 cals, 15g protein, 5g net carbs, 15g fat



Pork rinds and salsa 116 cals



Mixed nuts 1/8 cup(s)- 109 cals

Lunch

490 cals, 41g protein, 4g net carbs, 33g fat



Buttered sugar snap peas 107 cals



Baked chicken thighs 6 oz- 385 cals

Dinner

540 cals, 67g protein, 6g net carbs, 26g fat



Bacon cauliflower rice 1 1/2 cup(s)- 245 cals



Lemon pepper chicken breast 8 oz- 296 cals

Breakfast

280 cals, 20g protein, 1g net carbs, 22g fat



Basic fried eggs 1 egg(s)-80 cals



Bacon 4 slice(s)- 202 cals

Snacks

225 cals, 15g protein, 5g net carbs, 15g fat



Pork rinds and salsa 116 cals



Mixed nuts 1/8 cup(s)- 109 cals

Lunch

435 cals, 45g protein, 2g net carbs, 27g fat



Roasted tomatoes 1 tomato(es)- 60 cals



Simple plain turkey burger 2 burger(s)- 375 cals

Dinner

515 cals, 59g protein, 5g net carbs, 28g fat



Mixed vegetables 1/4 cup(s)- 24 cals



Thyme & lime chicken thighs 490 cals

Grocery List



Sweets	Spices and Herbs
Chocolate, dark, 70-85% 2 square(s) (20g)	black pepper 2 dash (0g)
Nut and Seed Products	salt 2 dash (1g)
walnuts 4 tbsp, shelled (25g) sunflower kernels 2 oz (53g)	lemon pepper 1 tbsp (7g) thyme, dried 1/2 g (1g)
Macadamia nuts, shelled, roasted 2 oz (57g)	Vegetables and Vegetable Products
mixed nuts 4 tbsp (34g)	frozen sugar snap peas 2 2/3 cup (384g)
Pork Products bacon 10 1/2 slice(s) (105g) pork shoulder	tomatoes 5 medium whole (2-3/5" dia) (590g) romaine lettuce 4 leaf inner (24g) rozen mixed veggies
2/3 lbs (302g) bacon, raw	Poultry Products
3 slice(s) (85g)	boneless skinless chicken breast, raw
Fats and Oils	2 1/3 lbs (1045g)
olive oil	chicken wings, with skin, raw 1 1/2 lbs (681g)
1 oz (30mL)	$\ \ \ \ \ \ \ \ \ \ \ \ \ $
☐ 1 1/2 oz (47mL)	ground turkey, raw 1/2 lbs (227g)
Dairy and Egg Products	boneless skinless chicken thighs 2/3 lb (302g)
goat cheese 2 1/2 oz (71g) cheddar cheese 1 cup, shredded (113g) cheese 3 oz (85g)	Finfish and Shellfish Products smoked salmon 2 oz (57g)
eggs 8 large (400g)	Legumes and Legume Products
feta cheese 4 tbsp (38g)	roasted peanuts 4 tbsp (37g)
butter 4 tsp (18g)	Soups, Sauces, and Gravies
Other	salsa 1/3 cup (96g)
mixed greens 2 1/2 cup (75g)	Fruits and Fruit Juices

guacamole, store-bought 1/2 cup (124g)	lime juice 4 tsp (20mL)
sugar-free barbecue sauce 3 tbsp (45g)	
low-sugar Greek yogurt, flavored 3 container(s) (450g)	
frozen cauliflower 3 cup (340g)	
pork rinds 1 1/3 oz (38g)	

Recipes



Breakfast 1 2

Eat on day 1, day 2, day 3

Cheese

1 oz - 114 cals
7g protein
9g fat
1g carbs
0g fiber



For single meal:

1 oz (28g)

cheese

For all 3 meals:

cheese 3 oz (85g)

1. This recipe has no instructions.

Boiled eggs

2 egg(s) - 139 cals

13g protein

10g fat

1g carbs

0g fiber



For single meal:

eggs 2 large (100g) For all 3 meals:

eggs

6 large (300g)

- 1. Note: Pre-cooked eggs are available in many grocery chains, but you can make them yourself from raw eggs as described below.
- 2. Place the eggs in a small sauce pan and cover with water.
- 3. Bring water to boil and continue boiling until eggs reach desired doneness. Typically, 6-7 mins from point of boiling for soft boiled eggs and 8-10 mins for hard boiled eggs.
- 4. Peel the eggs, season to taste (salt, pepper, sriracha are all good) and eat.

Eat on day 4, day 5

Smoked salmon & feta lettuce wraps

2 lettuce wrap(s) - 112 cals

9g protein

8g fat

1g carbs

0g fiber



romaine lettuce 2 leaf inner (12g) feta cheese 2 tbsp (19g) smoked salmon 1 oz (28g)

For single meal:

For all 2 meals:

romaine lettuce 4 leaf inner (24g) feta cheese 4 tbsp (38g) smoked salmon 2 oz (57g)

1. On top each leaf of lettuce, place some smoked salmon and feta. Season with a dash of salt/pepper. Serve.

Roasted peanuts

1/8 cup(s) - 115 cals • 4g protein • 9g fat • 2g carbs • 2g fiber

For single meal:

roasted peanuts 2 tbsp (18g) For all 2 meals:

roasted peanuts 4 tbsp (37g)

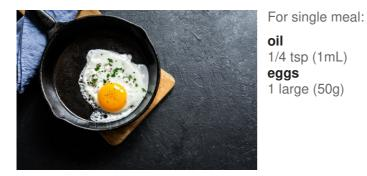


Breakfast 3 2

Eat on day 6, day 7

Basic fried eggs

1 egg(s) - 80 cals • 6g protein • 6g fat • 0g carbs • 0g fiber



oil 1/4 tsp (1mL) eggs 1 large (50g)

For all 2 meals:

oil 1/2 tsp (3mL) eggs 2 large (100g)

- 1. Heat oil in a skillet over medium low heat.
- 2. Crack egg(s) into the skillet and cook until egg whites are no longer liquidy. Season with salt and pepper and serve.

Bacon

4 slice(s) - 202 cals

14g protein

16g fat

1g carbs

0g fiber



bacon 4 slice(s) (40g)

For single meal:

For all 2 meals:

bacon 8 slice(s) (80g)

- 1. Note: follow package instructions if they differ from below. The cooking time for bacon depends on the method you're using and how crispy you want it. Below is a general guide:
- 2. Stovetop (Skillet): Medium heat: 8-12 minutes, flipping occasionally.
- 3. Oven: 400°F (200°C): 15-20 minutes on a baking sheet lined with parchment paper or foil.
- 4. Microwave: Place bacon between paper towels on a microwave-safe plate. Microwave on high for 3-6 minutes.

Lunch 1 4

Eat on day 1, day 2

Cheese and guac tacos

2 taco(s) - 350 cals • 15g protein • 29g fat • 4g carbs • 4g fiber



cheddar cheese 1/2 cup, shredded (57g) guacamole, store-bought 4 tbsp (62g)

For single meal:

For all 2 meals:

cheddar cheese 1 cup, shredded (113g) guacamole, store-bought 1/2 cup (124g)

- 1. Heat a small, non-stick skillet over medium heat and spray with non-stick spray.
- 2. Sprinkle the cheese (1/4 cup per taco) into the skillet into a circle.
- 3. Let the cheese fry for about a minute. The edges should be crispy, but the center still bubbling and soft. Using a spatula, transfer the cheese to a plate.
- 4. Working quickly, add the guacamole into the center and bend the cheese over top to form a taco shell shape before the cheese hardens.
- 5. Serve.

Macadamia nuts

218 cals 2g protein 22g fat 1g carbs 2g fiber



For single meal:

Macadamia nuts, shelled, roasted Macadamia nuts, shelled, roasted 1 oz (28g)

For all 2 meals:

2 oz (57g)

Lunch 2 🗹

Eat on day 3, day 4

Cherry tomatoes

12 cherry tomatoes - 42 cals
2g protein
0g fat
6g carbs
2g fiber



For single meal:

tomatoes

12 cherry tomatoes (204g)

For all 2 meals:

tomatoes

24 cherry tomatoes (408g)

1. Rinse tomatoes, remove any stems, and serve.

Sugar-free bbq chicken wings

12 oz - 461 cals • 43g protein • 32g fat • 2g carbs • 0g fiber



For single meal:

chicken wings, with skin, raw 3/4 lbs (341g) sugar-free barbecue sauce 1 1/2 tbsp (23g)

For all 2 meals:

chicken wings, with skin, raw 1 1/2 lbs (681g) sugar-free barbecue sauce 3 tbsp (45g)

- 1. Preheat oven to 400 F (200 C).
- 2. Place wings on large baking sheet, and season with salt and pepper to taste.
- 3. Cook in oven for about 45 minutes, or until the internal temperature reaches 165 F (75 C). Drain the pan of its juices a couple times while it cooks in order to get crispier wings.
- 4. Optional: When the chicken is getting close to being done, add the barbecue sauce to a saucepan and heat until warmed through.
- 5. Take wings out of the oven when done and toss with the barbecue sauce to coat.
- 6. Serve.

Lunch 3 Z

Eat on day 5, day 6

Buttered sugar snap peas

107 cals 3g protein 8g fat 4g carbs 3g fiber



For single meal:

2/3 cup (96g)

black pepper 1/2 dash (0g) salt 1/2 dash (0g) butter 2 tsp (9g) frozen sugar snap peas For all 2 meals:

black pepper 1 dash (0g) salt 1 dash (0g) butter 4 tsp (18g)

frozen sugar snap peas

1 1/3 cup (192g)

- 1. Prepare sugar snap peas according to instructions on package.
- 2. Top with butter and season with salt and pepper.

Baked chicken thighs

6 oz - 385 cals
38g protein
26g fat
0g carbs
0g fiber



For single meal:

chicken thighs, with bone and skin, raw 6 oz (170g) thyme, dried 1/2 dash, ground (0g) For all 2 meals:

chicken thighs, with bone and skin, raw 3/4 lbs (340g) thyme, dried 1 dash, ground (0g)

- 1. Preheat oven to 400°F (200°C).
- 2. Arrange the chicken thighs on a baking sheet or in a baking dish.
- 3. Season thighs with thyme and some salt and pepper.
- 4. Bake in the preheated oven for 35–45 minutes, or until the internal temperature reaches 165°F (75°C). For extra crispy skin, broil for 2–3 minutes at the end. Serve.

Lunch 4 🗹

Eat on day 7

Roasted tomatoes

1 tomato(es) - 60 cals

1g protein

5g fat

2g carbs

1g fiber



Makes 1 tomato(es)

tomatoes

1 small whole (2-2/5" dia) (91g) **oil**

1 tsp (5mL)

- 1. Preheat oven to 450°F (230°C).
- Slice tomatoes in half down through the stem and rub them with oil.
 Season them with a pinch of salt and pepper.
- 3. Bake for 30-35 minutes until soft. Serve.

Simple plain turkey burger

2 burger(s) - 375 cals • 45g protein • 22g fat • 0g carbs • 0g fiber



Makes 2 burger(s)

oil 1 tsp (5mL) ground turkey, raw 1/2 lbs (227g)

- In a bowl, season the ground turkey with some salt, pepper, and any other preferred seasonings.
 Shape the ground turkey into a burger shape.
- 2. Heat oil on a hot grill or stovetop pan. Add burger and cook for about 3-4 minutes per side or until no longer pink inside. Serve.

Snacks 1 🗹

Eat on day 1, day 2

Dark chocolate

1 square(s) - 60 cals • 1g protein • 4g fat • 4g carbs • 1g fiber



For single meal:

Chocolate, dark, 70-85% 1 square(s) (10g)

For all 2 meals:

Chocolate, dark, 70-85% 2 square(s) (20g)

Walnuts

1/8 cup(s) - 87 cals • 2g protein • 8g fat • 1g carbs • 1g fiber



For single meal:

walnuts
2 tbsp, shelled (13g)

For all 2 meals:

walnuts

4 tbsp, shelled (25g)


1. This recipe has no instructions.

Snacks 2 2

Eat on day 3, day 4, day 5

Sunflower seeds

90 cals • 4g protein • 7g fat • 1g carbs • 1g fiber



For single meal:

sunflower kernels 1/2 oz (14g)

For all 3 meals:

sunflower kernels 1 1/2 oz (43g)

1. This recipe has no instructions.

Low-sugar Greek Yogurt

1 container(s) - 78 cals • 12g protein • 2g fat • 3g carbs • 0g fiber



For single meal:

low-sugar Greek yogurt, flavored 1 container(s) (150g)

For all 3 meals:

low-sugar Greek yogurt, flavored 3 container(s) (450g)

Snacks 3 2

Eat on day 6, day 7

Pork rinds and salsa

116 cals
12g protein 6g fat 2g carbs 1g fiber



salsa 2 2/3 tbsp (48g) pork rinds 2/3 oz (19g)

For all 2 meals:

salsa 1/3 cup (96g) pork rinds 1 1/3 oz (38g)

1. This recipe has no instructions.

Mixed nuts

1/8 cup(s) - 109 cals
3g protein
9g fat
2g carbs
1g fiber



mixed nuts 2 tbsp (17g) For all 2 meals:

mixed nuts 4 tbsp (34g)

1. This recipe has no instructions.

Dinner 1 🗹

Eat on day 1

Bacon & goat cheese salad

568 cals 29g protein 48g fat 4g carbs 3g fiber



sunflower kernels 2 1/2 tsp (10g) bacon 2 1/2 slice(s) (25g) olive oil 2 1/2 tsp (13mL) goat cheese 2 1/2 oz (71g) mixed greens 2 1/2 cup (75g)

- 1. Cook bacon according to package. Set aside.
- 2. Meanwhile toss together greens, sunflower kernels, goat cheese, and olive oil.
- 3. When bacon has cooled, crumble it on top of the greens and serve.

Dinner 2 🗹

Eat on day 2, day 3

Olive oil drizzled sugar snap peas

82 cals

3g protein

5g fat

4g carbs

3g fiber



For single meal:

black pepper 1/2 dash (0g) salt 1/2 dash (0g) frozen sugar snap peas

2/3 cup (96g)

olive oil 1 tsp (5mL) For all 2 meals:

black pepper 1 dash (0g) salt 1 dash (0g)

frozen sugar snap peas

1 1/3 cup (192g) olive oil 2 tsp (10mL)

- 1. Prepare sugar snap peas according to instructions on package.
- 2. Drizzle with olive oil and season with salt and pepper.

Basic chicken breast

10 2/3 oz - 423 cals • 67g protein • 17g fat • 0g carbs • 0g fiber



For single meal:

2 tsp (10mL) boneless skinless chicken breast, boneless skinless chicken breast, 2/3 lbs (299g)

For all 2 meals:

4 tsp (20mL)

1 1/3 lbs (597g)

- 1. First, rub the chicken with oil, salt and pepper, and any other preferred seasonings. If cooking on stovetop, save some oil for the pan.
- 2. STOVETOP: Heat the rest of oil in a medium skillet over medium heat, place chicken breasts in and cook until edges are opaque, about 10 minutes. Flip to the other side, then cover the pan, lower the heat and cook for another 10 minutes.
- 3. BAKED: Preheat oven to 400°F (200°C). Place chicken on a baking sheet. Bake for 10 minutes, flip and bake 15 more minutes or until internal temperature reaches 165°F (75°C).
- 4. BROILED/GRILLED: Set oven to broil and preheat on high. Broil chicken 3-8 minutes on each side. Actual time will vary based on thickness of breasts and proximity to the heating element.
- 5. ALL: Finally, let the chicken rest for at least 5 minutes before you cut it. Serve.

Dinner 3 🗹

Eat on day 4

Roasted tomatoes

1 tomato(es) - 60 cals

1g protein

5g fat

2g carbs

1g fiber



Makes 1 tomato(es)

tomatoes

1 small whole (2-2/5" dia) (91g) \boldsymbol{oil}

1 tsp (5mL)

- 1. Preheat oven to 450°F (230°C).
- Slice tomatoes in half down through the stem and rub them with oil.
 Season them with a pinch of salt and pepper.
- 3. Bake for 30-35 minutes until soft. Serve.

Slow cooker carnitas

10 2/3 oz - 547 cals

53g protein

37g fat

0g carbs

0g fiber



Makes 10 2/3 oz **pork shoulder** 2/3 lbs (302g)

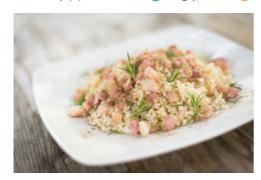
- 1. Season pork shoulder with some salt and pepper.
- 2. Place pork in a slower cooker, cover, and cook on low for 6-8 hours. Time may vary, so be sure to check throughout. Pork should easily shred when done.
- 3. Take two forks and shred the pork. Serve.

Dinner 4 🗹

Eat on day 5, day 6

Bacon cauliflower rice

1 1/2 cup(s) - 245 cals • 16g protein • 17g fat • 5g carbs • 2g fiber



frozen cauliflower 1 1/2 cup (170g) bacon, raw 1 1/2 slice(s) (43g)

For single meal:

For all 2 meals: frozen cauliflower

3 cup (340g) bacon, raw 3 slice(s) (85g)

- 1. Cook frozen cauliflower rice and bacon according to package instructions.
- 2. Once completed, chop bacon and stir bacon and any rendered bacon fat into the cauliflower rice.
- 3. Season with salt and pepper to taste. Serve.

Lemon pepper chicken breast

8 oz - 296 cals

51g protein

9g fat

1g carbs

1g fiber



For single meal:

lemon pepper 1/2 tbsp (3g) olive oil 1/4 tbsp (4mL)

raw

1/2 lbs (224g)

For all 2 meals:

lemon pepper 1 tbsp (7g) olive oil 1/2 tbsp (8mL)

boneless skinless chicken breast, boneless skinless chicken breast, raw

1 lbs (448g)

- 1. First, rub the chicken with olive oil and lemon pepper. If cooking on stovetop, save some oil for the pan.
- 2. STOVETOP
- 3. Heat the rest of olive oil in a medium skillet over medium heat, place chicken breasts in and cook until edges are opaque, about 10 minutes.
- 4. Flip to the other side, then cover the pan, lower the heat and cook for another 10 minutes.
- 5. BAKED
- 6. Preheat oven to 400 degrees Fahrenheit.
- 7. Place chicken on broiler pan (recommended) or baking sheet.
- 8. Bake for 10 minutes, flip and bake 15 more minutes (or until internal temperature reaches 165 degrees Fahrenheit).
- 9. BROILED/GRILLED
- 10. Setup oven so top rack is 3-4 inches from heating element.
- 11. Set oven to broil and preheat on high.
- 12. Broil chicken 3-8 minutes on each side. Actual time will vary based on thickness of breasts and proximity to the heating element.

Dinner 5 🗹

Eat on day 7

Mixed vegetables

1/4 cup(s) - 24 cals • 1g protein • 0g fat • 3g carbs • 1g fiber

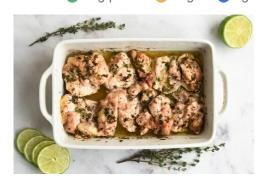


Makes 1/4 cup(s) frozen mixed veggies 4 tbsp (34g)

1. Prepare according to instructions on package.

Thyme & lime chicken thighs

490 cals • 58g protein • 28g fat • 2g carbs • 0g fiber



oil
2 tsp (10mL)
lime juice
4 tsp (20mL)
thyme, dried
1/3 tsp, leaves (0g)
boneless skinless chicken thighs
2/3 lb (302g)

- 1. Preheat oven to 375°F (190°C). Note: If marinating the chicken (which is an optional step) you can wait to preheat the oven.
- 2. In a small bowl, mix the oil, lime juice, thyme, and some salt and pepper.
- 3. Put chicken, smooth side down, in a small baking dish. Spoon thyme and lime mixture evenly over the chicken.
- Optional: Cover dish with plastic wrap and leave to marinate in the refrigerator for 1 hour to overnight.
- Remove plastic wrap, if necessary, and bake for 30-40 minutes or until chicken is cooked through.
- 6. Transfer chicken to a plate, spoon sauce on top, and serve.